

# Listen, read and write. A TR: 38 <u>There's</u> a street, a street, a street in the town. \_ street.

\_ street, a street, a street \_

**2** Write.












shop, a shop, a shop in the street.

 $_{-}$  girl, a girl, a girl \_\_\_\_\_ the shop.

\_ shop, a shop, a shop \_\_\_\_\_



the park / in / a playground / there's There's a playground in the park



there's / the shop / in / a man



the car / a woman / in / there's



a library / in / there's / the street



# **1** Write.

flower model real tiny









model



#### 2 Read and write. TR: 39

### flowers model real tiny town

Look at the photo! It's a <u>town</u> Is it a real town? No, it isn't. It's a \_\_\_\_\_. It's a toy town. The houses and shops are small. They're \_\_\_\_\_!

Can you see the boy? He's real. Can you see the \_\_\_\_\_ too? They're big and yellow. Are they \_\_\_\_\_ – or are they models?

Look at the trees. Are they big or small? They're models.

This model town is cool!

### **3** Read again. Write *T* for True or *F* for False.

- 1 This town is real.
- 3 The shops are small.
- **5** The trees are real.





- 4 This is a real boy.
- **6** This town is cool.

# Read and write.






There's a shop in the street. flowers in the park. 2 books in the library. 3 a man in the swimming pool.

## **2** Listen and circle.










3



Α

3	Look around the room.
	There's
	There are



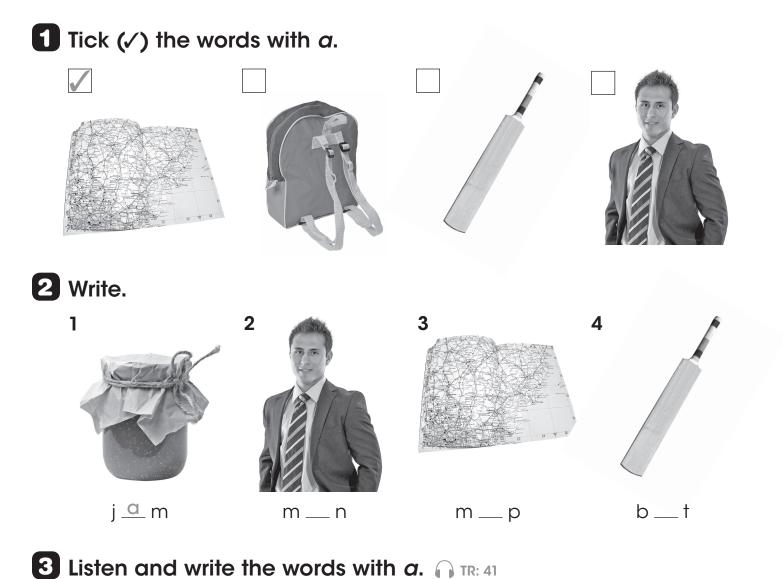






#### What is there?





No

VALUE Love your town.


3 \_\_\_\_\_ 5 \_\_\_\_\_

## **2** Write and draw.

- <u>b a t</u>
- 2 \_\_\_\_
- 3 \_\_\_\_\_
- 4 \_\_\_\_\_
- 5 \_\_\_\_\_
- 6



## Who loves their town? Write Yes or No.





#### This is me. Look! I'm in my town. I \_\_\_\_\_ my town.